

# mDIN4-F-F-V1A


## 1. Description:

mDIN4-F-F-V1A is a simple mini Din 4 (S-Video ) Female to Female pass-through adapter breakout board. It brings all 4 pins of two mini Din 4 Female connectors to screw terminal blocks and headers for easy testing, prototyping and breadboard connection. All 4 pins of a Female connector directly connect to another Female connector. User can also use the two 5 pins headers on both sides of the breakout board to connect to breadboard or prototype PCB.

#### 2. Features:

- All 4 pins of two mini Din 4 Female connectors brought out to headers and screw terminal blocks
- All 4 pins of a mini Din 4 Female connector directly connect to another mini Din 4 Female connector.
- Various connecting method chosen by users.
- 4 mounting holes with 2mm diameter hole size
- 1.00"(25.4mm)X1.18"(30mm) board dimensions








Figure 1: Parts inside the kit (Note: the module is not assembled, user can decide which connector to use on the module.)

### 3. Parts:

- 1) 1pc X mDIN-F-F-V1A PCB
- 2) 2pc X mini Din 4 Female Connector
- 3) *1pc* X 4pin 0.1"(2.54mm) spacing terminal block
- 4) 1pc X 10pin 0.1"(2.54mm) header




Figure 2: Example of connecting the mDIN4-F-F-V1A on a proto PCB (Note: This picture only shows the pins spacing, actual use may not be used on a breadboard)






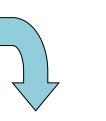


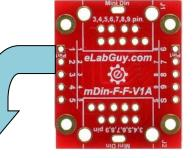
Figure 3: mDIN4-F-F-V1A with headers



Figure 4: mDIN4-F-F-V1A with terminal blocks







Mini Din 4 Female Connector	mDin-F-F-V1A PCB
1	1
2	2
3	3
4	4

Figure 5: mini Din 4 Female connector to mDin-F-F-V1A PCB pinout matching table

# **Related products from eLabGuy:**

